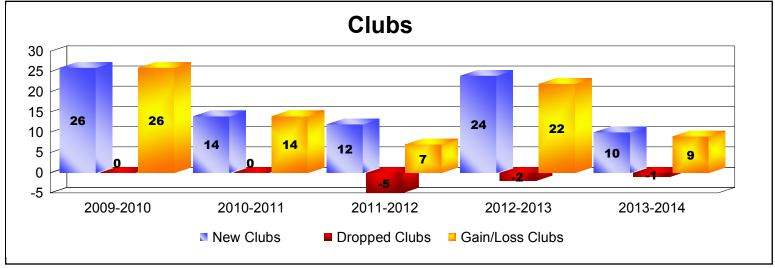
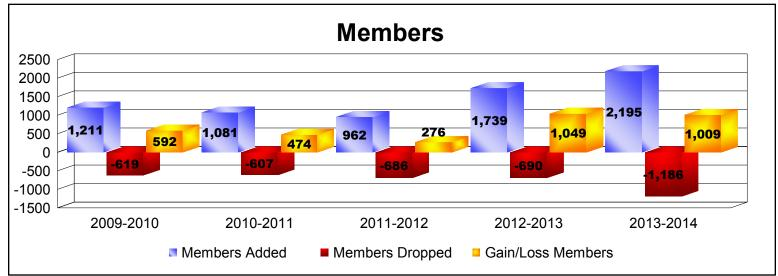
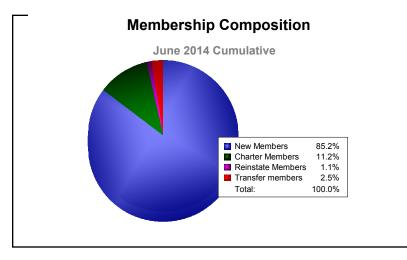
District 316 D

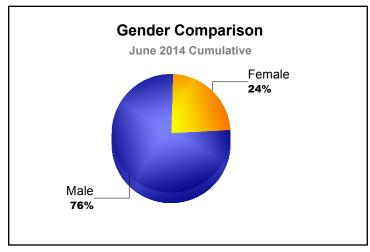
As of June 2014 Cumulative

Year	New Clubs	Dropped Clubs	Gain/ Loss Clubs	New Members	Charter Members	Reinstate Members	Transfer Members	Total Member Added	Total Members Dropped	Gain/ Loss Members
2009-2010	26	0	26	500	536	162	13	1211	-619	592
2010-2011	14	0	14	714	294	55	18	1081	-607	474
2011-2012	12	-5	7	567	251	136	8	962	-686	276
2012-2013	24	-2	22	1123	529	61	26	1739	-690	1049
2013-2014	10	-1	9	1870	245	25	55	2195	-1186	1009
Average	17	-2	16	955	371	88	24	1438	-758	680









MBR0065 Page 1 of 1 9/2/2014 12:31:29PM